

Examination Light

# AIM® HI LED

High-quality illuminance, user-friendly dimming and focus controls combined with an arm and mount system that allows for precise positioning and maximum flexibility and reach.



burton<sup>®</sup>

# AIM HI LED

The right light for procedures.

Burton has designed an examination and procedure light that optimizes design, performance and value. AIM HI LED precisely-positioned, high-intensity LED modules reduce shadows and produce a larger and adjustable light pattern. User-friendly dimming and focus controls are conveniently located on and near the light head handle.

Burton's drift-free arm and mounting systems offer the user flexibility, reach, and ease of placement. All this in a light system that is value-driven, dependable, assembled in the USA, and backed by Burton's industry-leading 5-year warranty and EnabLED license.

#### **Features**

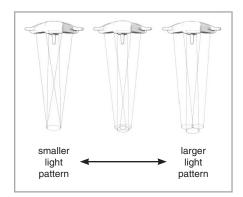
- 100,000 lux (9290 fc) at 1 meter (AIM HI 100)
- 70,000 lux (6503 fc) at 1 meter (AIM HI 70)
- 4300 K color temperature
- CRI (Color Rendering Index) of >95
- 3-step dimmable (100% / 75% / 50%) using easy-to-reach push-button controls
- Multiple LED system helps minimize shadowing
- Larger adjustable light pattern
- Focus by rotating center handle
- 360° limitless arm rotation (single ceiling mount)
- Smooth design; easy to clean
- 5-year limited warranty
- Assembled in USA



**3-step Dimmable** 100% / 75% / 50% using easy-to-reach push-button controls



**Focusable** Removable, sterilizable handle to adjust light pattem



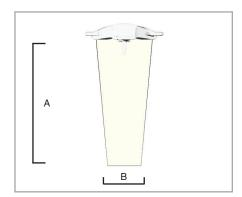
#### Larger and Adjustable Light Pattern

The multiple reflectors of the AIM HI LED can be tilted by rotating the sterilizable light handle to adjust the size and pattern of the light to the working area.



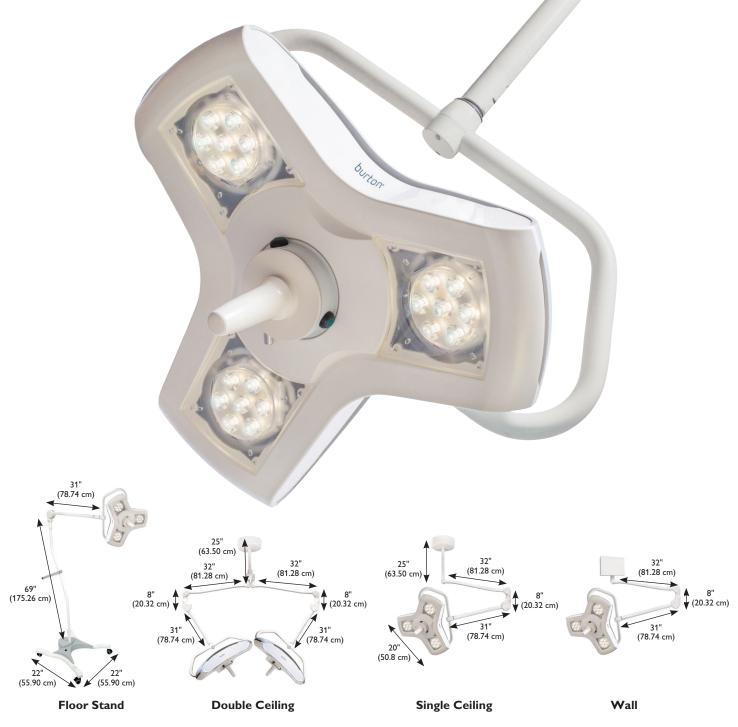
Light Pattern Free of Cast Shadows

The AIM HI LED has a unique Y-Shaped design, which facilitates placement of the lighthead around the practitioner's head minimizing the obstruction of light into the surgical field.



Depth of Field / Beam Diameter

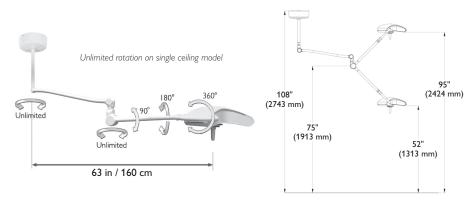
		cm	in
Α	Depth of Field	119	47
В	Beam Diameter	25	10



All models are sold complete with light and arm system. (Product images not to scale.)

Ceiling models only: down tubes available for different ceiling heights, field trimmable (see accessories list on back).

## AIM HI LED range of motion



#### **Unlimited Rotation and Maximum Reach**

The AIM HI LED's 360° limitless arm and mounting system rotation around vertical axes on single ceiling models is a key feature previously available only on more expensive OR lights. The arm system also provides a maximum reach of 63" (160 cm) and diameter of 10' (305 cm), allowing it to illuminate the patient from head to toe with no drift.

### Summary of technical data

#### **AIM HI LED**

Illuminance:	AIM HI 100 - 100,000 Lux (9290 fc) / AIM HI 70 - 70,000 Lux (6503 fc) at 1 meter (39.37")
Color Temperature:	4300 Kelvin
CRI (Color Rendering Index):	>95
Focusing:	Adjustable by rotating center handle
Light Source:	LED
Number of LED Modules:	3
Rated Life of LED Lamp:	50,000-hour
Power:	AIM HI 100 - 45 Watts / AIM HI 70 - 37 Watts
Certifications/Approvals:	IEC 60601-1 / IEC 60601-1-2 / IEC 60601-2-41 / IEC 60601-1-6
Product Warranty:	5-year limited warranty

## Ordering Information

#### **AIM HI LED**

Universal Input 100-240v				
50-60Hz Model	Description			
ALED070FL00	ALED070 Floor Stand NEMA 5-15P			
ALED070FL01	ALED070 Floor Stand, CEE 7/7			
ALED070FL02	ALED070 Floor Stand, AS/NZS 3112			
ALED070FL03	ALED070 Floor Stand, BS1363			
ALED070SC	ALED070 Single Ceiling			
ALED070DC	ALED070 Dual Ceiling			
ALED070W	ALED070 Wall			
ALED100FL00	ALED 100 Floor Stand, NEMA 5-15P			
ALED100FL01	ALED 100 Floor Stand, CEE 7/7			
ALED100FL02	ALED100 Floor Stand, AS/NZS 3112			
ALED100FL03	ALED 100 Floor Stand, BS1363			
ALED100SC	ALED 100 Single Ceiling			
ALED100DC	ALED 100 Dual Ceiling			
ALED100W	ALED I 00 Wall			

# Default (No Code): 01: CEE 7/7 02: AS/NZS 3112 03: BS1363 NEMA 5-15P

Floor Model Only: Add appropriate Plug Type to the end of the model number.

## ALED070FL01

**Example 1:** ALED070FL for a 100-240V Floor Stand Model with Nema 5-15P Plug. **Example 2:** ALED070FL01 for a 100-240V Floor Stand Model with CEE 7/7 to C60320C13Plug.

#### **ACCESSORIES**

Model No.	Description
1017040	Sterilizable / Autoclavable Handle
4000420	Disposable Handle Covers, Sterile, 25/box
1017084	42" Down Tube 10 ft Ceiling
5000085	52" Down Tube over 10 ft Ceiling





© 2018 Burton Medical. All rights reserved.
Burton Medical reserves the right to make changes in specifications and/or to discontinue any product at any time without notice or obligation and will not be liable for any consequences resulting from the use of this publication.

W



www.lighting Specialties www.lightingspecialties.com (800) 876-2852